Stoneybrook Village EMERGENCY PREPAREDNESS PLAN

"Don't be Scared, Be Prepared"

"It's Better to be Prepared Years Too Early than 1 Minute Too Late"

"It Takes a Village"

LET'S MAKE STONEYBROOK A DISASTER RESILIENT COMMUNITY

10' Introduction

AGENDA

Steve Napack (SVOA Board Pres.)

60' Guest Speaker

Peggy Peirson (Benton Emergency Management, retired)

15' Preparedness Proposal Darrel Bibler (Prep. Committee Member)

15' Help Your Neighbor Sheila Coxon (Prep. Committee Member)

15' Resources Survey

Jane Fleischbein (Prep. Committee Chair)

5' Where do we go from Here? Steve Napack

LET'S MAKE STONEYBROOK A DISASTER RESILIENT COMMUNITY



STEP 2: Preparedness Committee Charter and Objectives

<u>Charter</u>: As a Village, we are in a very good position to help each other through emergencies and disasters.

Objectives:

- ➤ Educate Village Resident on the potential emergency situations in Corvallis
- Convey the theme "Don't be scared, be prepared"
- Build a Disaster Resilient Community meeting the needs of residents and utilizing our village resources.

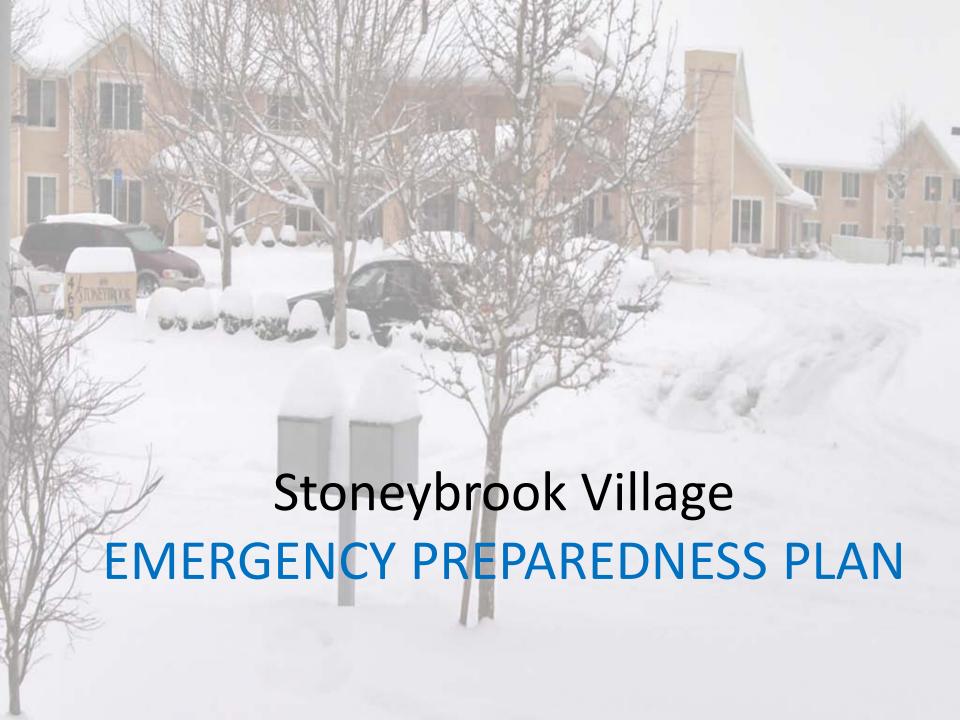
LET'S MAKE STONEYBROOK A DISASTER RESILIENT COMMUNITY



Peggy Peirson



- ❖ 18 yrs Corvallis Police Department, Administrative Services and first National Accreditation Manager
- ❖ 15 yrs Benton Co. Emergency Management, retired 2007 State of Oregon Emergency Mgr of the Year
- Oregon Disaster Medical Team (ODMT)& Board of Directors
- ❖ OR2 Disaster Medical Assistance Team (DMAT), EMR and Logistics Chief (6 Hurricane deployments)
- Uzhhorod- Corvallis Sister Cities Association Board
- ❖ Benton County Crisis Response Team
- Board and Volunteer, Stone Soup
- ❖ Faculty, Basic and Advanced Disaster Life Support
- Related international work in Ukraine and southern India





SVOA "HELP YOUR NEIGHBOR"

The severe snow storms in 2014 reminded us that Emergencies and Disasters can happen in serene Corvallis Oregon. As an over-55 community, we might be especially vulnerable. As a Village, we are in an especially good position to help each other through these emergencies and disasters, whether individual emergencies or disasters affecting the entire region.

As part of the Stoneybrook Village Owners' Association emergency plan, we are implementing this "HELP YOUR NEIGHBOR" program.

The idea is that every resident will know at least their closest neighbors, and take some responsibility for helping them be safe. Please take this card to your neighbors and fill it out with them. If you have new neighbors, you will receive a sticker from the SVOA to add the new information on this card. Please keep the card in a safe place.

In a disaster or emergency, it is hoped that you will:

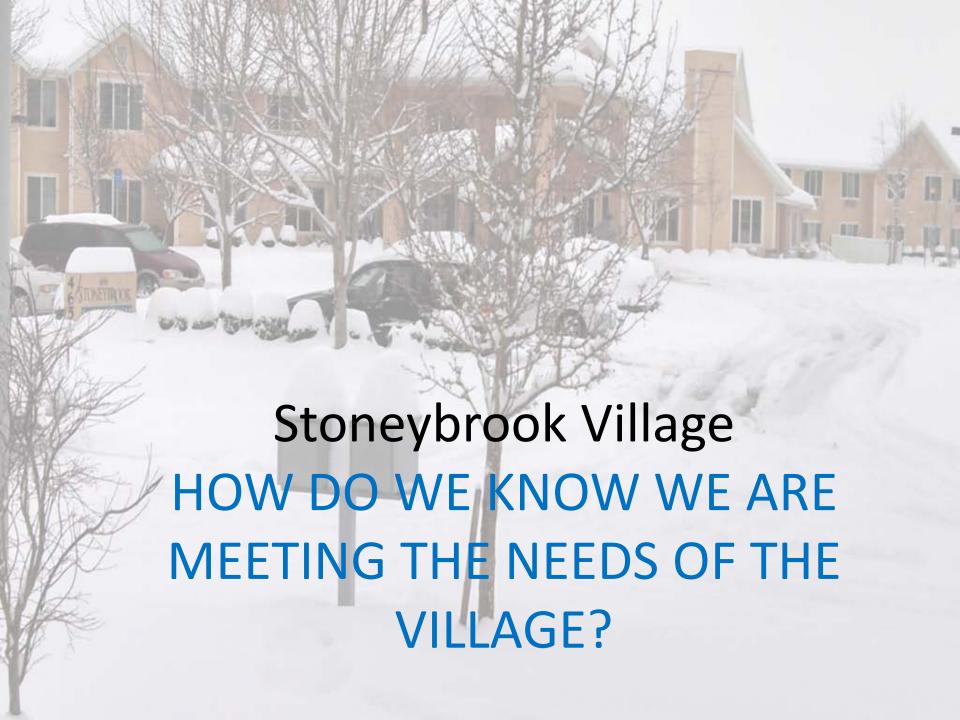
- Check that these neighbors, at least, are OK
- Help them contact aid if they need it
- Share resources with them as appropriate.
- Lend a hand where you are able (shovel snow? Give rides to doctor or grocery? Etc.)

FIRST HOUSE TO LEFT	FIRST HOUSE TO RIGHT
This neighbor prefers to Opt Out of this program.	This neighbor prefers to Opt Out of this program.
HOUSE NUMBER: NAME(S): PHONE: CELL: EMAIL: EMERGENCY CONTACT: NAME: PHONE:	HOUSE NUMBER: NAME(S): PHONE: CELL: EMAIL: EMERGENCY CONTACT: NAME: PHONE:
SPECIAL SKILLS/EQUIPMENT MAY BE WILLING TO SHARE:	SPECIAL SKILLS/EQUIPMENT MAY BE WILLING TO SHARE:
SPECIAL NEEDS IN BAD WEATHER, POWER FAILURES, DISASTERS:	SPECIAL NEEDS IN BAD WEATHER, POWER FAILURES, DISASTERS:
PETS (Name/Description):	PETS (Name/Description):

2ND HOUSE TO LEFT	2ND HOUSE TO RIGHT
This neighbor prefers to Opt Out of this program.	This neighbor prefers to Opt Out of this program.
HOUSE NUMBER: NAME(S):	HOUSE NUMBER:
PHONE: CELL:	NAME(S): CELL:
EMAIL:	EMAIL:
EMERGENCY CONTACT:	EMERGENCY CONTACT:
NAME: PHONE:	NAME: PHONE:
SPECIAL SKILLS/EQUIPMENT MAY BE WILLING TO SHARE:	SPECIAL SKILLS/EQUIPMENT MAY BE WILLING TO SHARE:
SPECIAL NEEDS IN BAD WEATHER, POWER FAILURES, DISASTERS:	SPECIAL NEEDS IN BAD WEATHER, POWER FAILURES, DISASTERS:
PETS (Name/Description):	PETS (Name/Description):

PREPAREDNESS TIPS

- Give a trusted neighbor your house key or lock box combination to let emergency services entry in case you are unable to respond to the door.
- Check your flashlights regularly and make sure you have a stock of appropriate batteries.
- Keep a working battery or crank radio on hand
- Notify your neighbors if you have special health needs that could be compromised during an extended power failure or disaster e.g. oxygen, need dialysis, etc.
- Keep a one or two week supply of foods that don't require cooking (some canned foods, crackers, cereal, protein bars, etc.)
- Order prescription refills a week before they are due.
- Keep bottles of water in your freezer. It will keep food frozen longer in an extended power failure and be a good water supply if needed.
- Know how to shut off your gas at the meter. Keep a wrench or gas tool at the meter.
 - DO NOT TURN GAS BACK ON YOURSELF
- Attend preparedness, CPR and first aid classes. Your SVOA will be sponsoring some of these.



Month	Year
FIORUI	i cai

This information will be used in the formulation of our disaster plan to be sure it is relevant to our community. This information will not be used to address individual needs or resources.

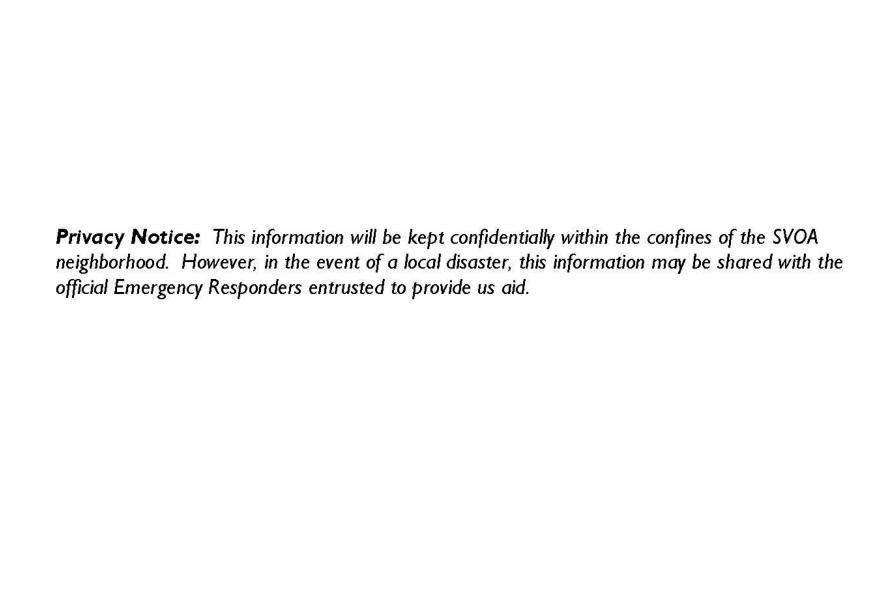
Neighborhood Emergency Preparedness Questionnaire

Name:					
Address:					
Mailing address if different than street address:					
Phone number: E	Email:				
How many people are in your household including yourself:					
What skills/services would/could you volunteer to our neighborhood in the event of a large-scale emergency? Circle all that apply:					
a. Doctor/nurse: Active □ Retired □	i. Community Emergency Response Trainee				
b. First aid or CPR trained	(CERT) trained				
c. Search and Rescue	j. Firefighter/Emergency Medical Technician				
d. Child care (visiting children possible)	k. HAM radio operator				
e. Veterinarian: Active □ Retired □	l. Other (describe below)				
f. Pet care/enclosure					
g. Crisis counselor					
h. Construction/electrician/plumber/logger					

Neighborhood Emergency Preparedness Questionnaire				
What equipment or supplies do you have that could be used in case of disaster? Circle items.				
a. First aid and medical supplies	i. Walkie talkies			
b. Walkers, wheel chairs, crutches	j. Ladders			
c. Spare bedding, tents, cots	k. Crow bar, ax, chainsaw, snow shovel			
d. Propane/fuel heater, stove, lantern	l. 4WD: Car, Truck, SUV			
e. Generator and/or accessories	m. Other (describe below)			
f. Crank or battery operated radio				
g. Portable toilets				
h. Water filters or treatment				
n. Water filters or treatment				

What assistance and support needs are in your household that could become a concern during a disaster? Circle all that apply.

a.	Medications	h.	Supplemental oxygen
b.	Walking aid	i.	Assistance with activities of daily living
c.	Mobility or balance issues	j.	Dementia or other cognitive disability
d.	Vision, Hearing and/or Speech	k.	Dialysis or other medical procedure
	Impairment	1.	Transportation
e.	Dentures, eye glasses, hearing aids	m.	Other (describe below)
f.	Special Diet	ı .	
g.	Specialized medical supplies (insulin,		
	ostomy, tube feeding, bandages, etc.)		
Do	you have pets that might need attention in case	e of	an emergency?
Нс	w Many?		
Wł	nat kind?		
	ecial considerations?		
Со	mments		



Stoneybrook Village EMERGENCY PREPAREDNESS PLAN Where do we go from here?

> CARRY OUT PHASE I:

> WITH THE HELP OF VOLUNTEERS: Conduct survey and deliver

"Help Your Neighbor" card

> TABULATE THE SURVEY:

What are the needs of this Village? What are the resources of this Village?

> PHASE II:

➤ INFORMATION: Monthly Preparedness tips.

Lectures & Classes

➤ MITIGATION: Create plans based on the Survey

> EQUIP: Supplies cache in the Clubhouse Encourage supplies in each home

LET'S MAKE STONEYBROOK A DISASTER RESILIENT
COMMUNITY